Temperature-dependent thermal transport of single molecular junctions from semiclassical Langevin molecular dynamics

Gen Li¹,¹ Bing-Zhong Hu,¹ Nuo Yang,^{2,*} and Jing-Tao Lü^{1,†}

¹School of Physics and Wuhan National High Magnetic Field Center, Huazhong University of Science and Technology, Wuhan 430074, China ²State Key Laboratory of Cool Combustion, and School of Energy and Power Engineering, Huazhong University of Science and Technology, Wuhan 430074, China

Received 24 August 2021; revised 17 November 2021; accepted 1 December 2021; published 13 December 2021)

Thermal conductance of single molecular junctions at room temperature has been measured recently using picowatt-resolution scanning probes. However, fully understanding thermal transport in a much wider temperature range is needed for the exploration of energy transfer at single-molecular limit and the development of single-molecular devices. Here, employing a semiclassical Langevin molecular dynamics method, a comparative study is performed on the thermal transport of an alkane chain between Au and graphene electrodes, respectively. We illustrate the different roles of quantum statistics and anharmonic interaction in the two types of junctions. For a graphene junction, quantum statistics is essential at room temperature, while the anharmonic interaction is negligible. For a Au junction, it is the other way. Our study paves the way for theoretically understanding thermal transport of realistic single-molecular junctions in the full temperature range by including both quantum statistics and anharmonic interaction within one theoretical framework.

DOI: 10.1103/PhysRevB.104.245413

I. INTRODUCTION

Although tremendous progress has been made in the measurement and understanding of electric, thermoelectric, and optoelectric transport properties of single-molecular junctions (SMJs) [1–6], the measurement of heat transport at the singlemolecular level is much more challenging and has become possible only very recently [7–13]. The dominant heat carriers are electrons in a metallic atomic wire, and the thermal conductance quantum has been observed [8,12]. However, in a single-molecular junction, the dominant heat carriers become phonons due to the reduced electrical conductance [7,10,11]. The length dependence of single-molecular thermal conductance κ has been studied, and the experimental results [7] confirmed early theoretical prediction [14–16].

So far, the experimental study has focused on κ near room temperature (RT) T = 300 K. To fully understand thermal transport properties of SMJs, the temperature dependence of κ has to be studied, where theoretical methods applicable to the full temperature range are required. Commonly available methods have their limitations in this respect. Classical molecular dynamics (MD) cannot be applied to the low temperature regime, especially in the regime well below Debye temperature, where quantum statistics has to be taken into account. While the nonequilibrium Green's function (NEGF) method is fully quantum mechanical, it is not easy to deal with anharmonic interaction in the high temperature regime [17]. Consequently, it is commonly used within the harmonic approximation [15,18–20]. A general theoretical method ap-

2469-9950/2021/104(24)/245413(7)

plicable in the full temperature range is a prerequisite to understand temperature-dependent thermal transport in SMJs.

In this work, we employ a semiclassical Langevin molecular dynamics (SCLMD) method [21-36] to study the temperature-dependent κ of single-molecular junctions. The statistical properties of the Langevin thermal baths are treated quantum mechanically, and the deterministic Hamiltonian dynamics of the system is treated classically. It has been shown that this semiclassical approach is asymptotically correct at both low and high temperature limits [17,22,23]. We consider the prototypical alkane chain between two types of electrodes, Au and graphene, respectively. These two electrode materials have very different phonon bandwidth and Debye temperature (165 K for Au [37,38] and 2100 K for graphene [39,40]). We show that at RT quantum statistics is essential for a graphene junction, but not for a Au junction. Meanwhile, anharmonic effect already shows up at RT in Au junctions and gives rise to ~15% reduction of κ compared to the harmonic case. These results extend our understanding of heat transport in SMJs to a much wider temperature range and are helpful for the study of thermoelectricity, current-induced heating in SMJs [6,9,34].

II. METHODS

A. Semiclassical Langevin molecular dynamics

The semiclassical Langevin equation is written as [21–31]

$$\ddot{\mathbf{u}} = -\frac{\partial}{\partial \mathbf{u}} V - \gamma \dot{\mathbf{u}} + \mathbf{f}.$$
 (1)

Here, **u** is a vector that contains the mass-normalized displacement from the corresponding equilibrium position of each atomic degree of freedom (DOF), i.e., $u_i = \sqrt{m_i}(R_i - R_i^{(0)})$, where m_i , R_i , and $R_i^{(0)}$ are the mass, time-dependent, and equilibrium position of the *i*th DOF, respectively. The first term on

^{*}nuo@hust.edu.cn

[†]jtlu@hust.edu.cn

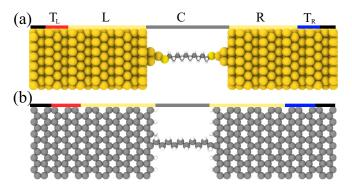


FIG. 1. Alkane chain consisting of N CH₂ units placed between Au (a) and graphene (b) electrodes. Atoms under the black lines are fixed, and the rest are dynamical. Those under the red and blue lines are connected to quantum Langevin thermal baths at high and low temperatures, respectively. OVITO is used for visualization [41].

the right-hand side represents the potential force, the second term is the friction, and the last term is the fluctuating force. The last two terms are from the quantum Langevin baths and apply only to the DOF directly connected to the two thermal baths (atoms under red and blue lines in Fig. 1). In general, the friction term depends on the history of velocity, leading to a time convolution with a memory kernel. Here, we use the time local version. The memory effect can be taken into account by including extra atoms in the electrodes explicitly in the MD simulation [26,27]. Moreover, we take the same friction coefficient γ for all the DOF. The quantum effect is introduced by the fluctuating force with a colored noise spectrum

$$S_{ij}(\omega) = 2\hbar\omega\gamma\delta_{i,j}\left[n_B(\omega,T) + \frac{1}{2}\right],\tag{2}$$

with

$$n_B(\omega, T) = \frac{1}{\exp(\hbar\omega/k_B T) - 1}$$
(3)

the Bose-Einstein distribution function, k_B the Boltzmann constant, and *T* the absolute temperature. With this quantum statistics, it has been shown that quantum ballistic thermal transport can be reproduced by the semiclassical equation [17]. At high temperature limit, Eq. (2) reduces to

$$S_{ii}(\omega) = 2k_B T \gamma \delta_{i,i},\tag{4}$$

and we recover the classical Langevin equation.

The potential force is obtained by linking the homemade MD program with LAMMPS [42]. For the junction with graphene electrodes, the second-generation reactive empirical bond order potential [43] is used, while for the junction with Au electrodes, a reactive force field [44–47] optimized for Au-S-C-H systems is used. Both potentials have been used to calculate κ of similar junctions [19,48–50].

In the MD simulation, the whole system is divided into several parts (Fig. 1): the central junction, the thermal bath region, and the fixed region. The friction and the fluctuating force act on atoms in the thermal bath region only (atoms under blue and red lines in Fig. 1). Periodic boundary condition is used in the direction perpendicular to the transport direction. A symmetric temperature difference of $\delta = 0.1T$ is

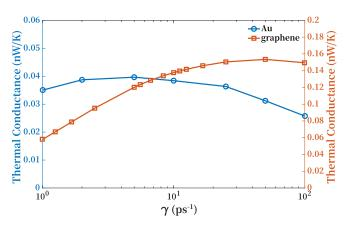


FIG. 2. Dependence of thermal conductance at room temperature on the friction coefficient γ . The results are obtained from NEGF using harmonic force constants. The molecule has 10 CH₂ units. According to these results, We have chosen $\gamma = 10 \text{ ps}^{-1}$ for all the following results reported in this work.

applied between the two thermal baths, with *T* the average temperature. Time steps dt = 1 fs and dt = 0.5 fs are respectively used for the alkane junction with Au and graphene electrodes in the MD simulation. The final results are obtained by averaging three independent MD runs, where each run lasts for 4×10^6 steps [51]. We have used $\gamma = 10 \text{ ps}^{-1}$ throughout (see Fig. 2 for the effect of γ on κ), and have further ignored the zero-point energy in the power spectrum for better convergence. Comparison of results with and without zero-point energy can be found in Fig. 7(b). The kinetic energy distribution of the system can be studied using the power spectrum, which is defined by

$$C_{vv}(\omega) = \sum_{i} C_{v_i v_i}(\omega) = \sum_{i} \int dt \, C_{v_i v_i}(t) e^{i\omega t}, \qquad (5)$$

where

$$C_{v_i v_i}(t) = \langle v_i(t) v_i(0) \rangle = \frac{1}{t_0} \int dt' v_i(t'+t) v_i(t') \quad (6)$$

is the velocity correlation function at steady state. The time integration is over the full simulation time t_0 .

B. Harmonic calculation using NEGF

To compare with the MD results, we also calculate κ within the harmonic approximation using the NEGF method. The harmonic force constants are obtained from the same potential as MD. The Landauer formula is used to calculate κ [18,21]:

$$\kappa = \int_0^{+\infty} \frac{d\omega}{2\pi} \mathcal{T}(\omega) \frac{\partial n_B}{\partial T},\tag{7}$$

with the transmission coefficient given by the Caroli formula

$$\mathcal{T}(\omega) = \operatorname{Tr}[D^{r}(\omega)\Gamma_{L}(\omega)D^{a}(\omega)\Gamma_{R}(\omega)], \qquad (8)$$

where $D^r(\omega)$ and $D^a(\omega)$ with $D^r(\omega) = (D^a)^{\dagger}(\omega)$ are the phonon retarded and advanced Green's functions, $\Gamma_{\alpha} = i[\Pi_{\alpha}(\omega) - \Pi_{\alpha}^{\dagger}(\omega)]$ the coupling function to the bath α , and $\Pi_{\alpha}^{r/a}(\omega)$ is the phonon retarded/advanced self-energy due to coupling to bath α .

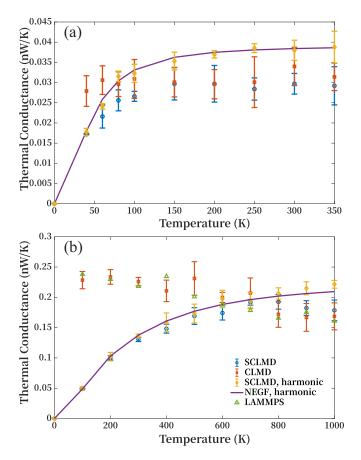


FIG. 3. Temperature dependence of thermal conductance for the molecular junction with 10 CH_2 units obtained from different approaches. (a) and (b) are for Au and graphene electrodes, respectively.

III. RESULTS AND DISCUSSIONS

Previously, both the NEGF and classical MD (CMD) have been used to study thermal transport in SMJs [15,16,18,52–54]. However, both methods have their short-comings. In practice, it is not easy to include the anharmonic phonon interaction in the NEGF calculation. Consequently, the NEGF method is often used under harmonic approximation [15,18,19]. On the other hand, CMD largely overestimates the thermal conductance at low temperatures due to the classical Maxwell-Boltzmann statistics. Thus, neither method can be used to study the full temperature dependence of κ without *a priori* analysis of the system.

The advantage of the SCLMD is that it is asymptotically correct in both high and low temperature limits. In the high temperature limit, quantum effect is not important, and the anharmonic effect can be taken into account classically. In the low temperature limit, the anharmonic effect is not strong, and quantum statistics becomes crucial.

We have shown that our homemade MD script correctly reproduces results in these two limits in Fig. 3. Firstly, we performed NEGF calculation using the harmonic force constants obtained from LAMMPS. It agrees well with our SCLMD results using the same set of harmonic forces. However, due to the limitation of classical statistics, the classical Langevin MD (CLMD) is not applicable in the low temperature regime,

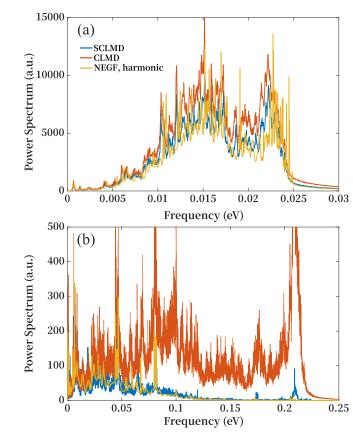


FIG. 4. Power spectrum of the left electrode atoms obtained from different methods for Au (a) and graphene (b) electrodes. The average temperature is T = 300 K. The power spectra of Au (a) obtained from the three methods are similar. However, for the graphene junction (b), the CLMD, following Maxwell-Boltzmann statistics, gives a much larger power spectrum at high frequency, leading to overestimation of κ . The SCLMD overcomes this shortcoming by enforcing Bose-Einstein statistics in the Langevin baths. The results thus obtained are close to that of the quantum-mechanical NEGF method.

where the Bose-Einstein statistics cannot be approximated by the classical Boltzmann statistics. This invalidates the use of CLMD at low temperature. Secondly, we compare results obtained from CLMD using LAMMPS and our homemade code. They agree with each other within the statistical error. Quantitatively, the average deviation between them, defined as $\kappa_r = (\kappa_{\text{LAMMPS}} - \kappa_{\text{CLMD}})/\kappa_{\text{CLMD}} \times 100\%$ for each temperature, is ~3%.

We now discuss our main results shown in Fig. 3. The temperature dependence of κ obtained from SCLMD for the alkane junction with Au and graphene electrodes is shown in Figs. 3(a) and 3(b), respectively. For the Au junction, SCLMD and CLMD results agree with each other at T > 100 K. The average relative difference for T > 100 K, calculated as $\kappa_r = (\kappa_{\text{SCLMD}} - \kappa_{\text{CLMD}})/\kappa_{\text{CLMD}} \times 100\%$ for each temperature, is ~6%. We find that in this regime anharmonic effect reduces κ by ~15% compared to the harmonic results. We attribute this reduction to the anharmonic interaction of vibrational modes in the molecule (see discussions below). Quantum effect is important only for T < 100 K, where the

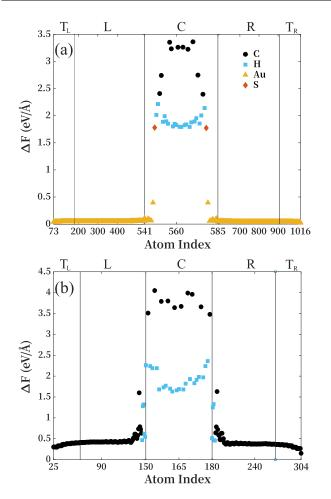


FIG. 5. The average of absolute difference $\Delta F = |F_n - F_h|$ between the anharmonic force F_n and the harmonic force F_h for each atom along the harmonic trajectories. Average is done over 2×10^5 MD steps. (a) Au junction at T = 300 K. (b) Graphene junction at T = 1000 K.

SCLMD result deviates from that of CLMD. On the contrary, for the graphene junction, quantum statistics is essential, leading to $\sim 20\%$ reduction of the thermal conductance at RT. The agreement between NEGF and SCLMD results indicates that the anharmonic effect does not influence the thermal conductance yet.

In Fig. 4 we plot the the power spectrum of electrode atoms at RT from the SCLMD, CLMD, and NEGF methods. For the Au junction, their difference is small. However, for the graphene junction, due to classical equipartition, the CLMD gives rise to much larger energy of the high-frequency phonons. They furthermore contribute to thermal transport by coupling to the molecular vibrations, leading to overestimation of the thermal conductance. This unphysical effect is avoided in the SCLMD, where the phonons follow the quantum Bose-Einstein distribution. The power spectrum explains why CLMD cannot be used to study RT κ of graphene junction.

We notice the deviation between NEGF harmonic and the MD results in the high temperature regime (T > 100 K for Au junction, T > 800 K for graphene junction). This is due to the anharmonic interaction between different phonon/vibrational

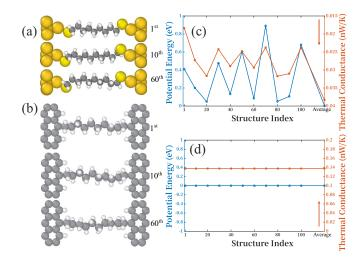


FIG. 6. Typical structures extracted from the MD trajectory (a), (b), their thermal conductance (red) at 300 K, and potential energy with respect to the lowest energy conformer used in Fig. 3 (blue). We have taken ~100 structures that deviate most from the lowest energy conformer. The deviation is defined as $d = \sum_i \Delta R_i^2$, where ΔR_i is the displacement of atom *i* from the lowest energy conformer. The first structure has the largest deviation. To show the correlation between potential energy and thermal conductance, we have reversed the direction of thermal conductance in (c) as indicated by the arrow.

modes. In molecular junctions, the anharmonic interaction has two opposite effects on κ . Firstly, it may enhance thermal transport by redistributing heat between different modes, especially at the molecule-electrode interfaces. This opens a heat transport channel of high-frequency vibrations within the molecule that are out of the phonon band of Au electrodes. Secondly, it may cause scattering of the low-frequency phonons that carry most of the heat. A comparison between the harmonic NEGF and SCLMD results suggests the latter is dominant here. This is also indicated from the much larger deviation of the anharmonic forces from the harmonic ones in the molecule than in the electrodes (Fig. 5).

Comparing the two types of junctions, we find that κ of the graphene junction is about one order of magnitude larger than that of the Au junction. This can be attributed to better phonon spectrum overlap between the molecule and the graphene electrodes. In biased SMJs, electron-vibration interaction results in Joule heating and current-induced forces in the molecule [55–57]. Larger κ is favorable for efficient energy transport from the molecular vibrations to electrode phonons. Thus, single-molecular junctions with graphene electrodes are promising candidates for constructing stable single-molecular devices [58].

So far, we have only considered one conformer with the lowest energy for the two types of junctions. During the MD run, we actually generate many different structures. To investigate how κ depends on the molecular conformation, we have taken typical conformers from the first ~100 structures that deviate most from the lowest energy conformer within one MD run (4 × 10⁶ steps), whose potential energy is set to zero. Typical structures, their potential energy, and thermal conductance are shown in Fig. 6. For Au junctions, the thermal conductance spans within 0.02–0.04 nW/K. There

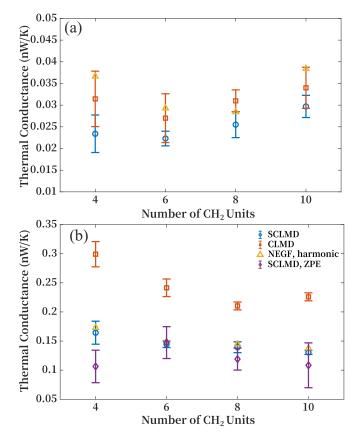


FIG. 7. Variation of thermal conductance at 300 K with molecular length between Au (a) and graphene (b) electrodes. Different approaches give a similar trend in length dependence. But the CLMD overestimates the thermal conductance of the graphene junction. Moreover, results with and without zero-point energy (ZPE) are compared, showing that ZPE increases the uncertainty in the thermal conductance, but has small effect on the average.

is a close correlation between potential energy and thermal conductance. Conformers with larger potential energy have smaller thermal conductance. For graphene junctions, their potential energy and thermal conductance are almost the same as the lowest energy conformer.

The length dependence of κ for an alkane chain has been studied intensively in past years [13,14,16]. Theoretical study suggested a weak length dependence of κ , which was recently confirmed experimentally [7]. In Fig. 7, the results obtained from the SCLMD and those from the CLMD and NEGF approaches for Au (a) and graphene (b) electrodes are compared,

respectively. The weak length dependence is reproduced by all methods for both types of electrodes. For the Au junction, the SCLMD results are consistently smaller than the NEGF results for all lengths. As we have discussed, we attribute this to the anharmonic vibrational interaction within the molecule. For the graphene junction, CLMD overestimates the absolute value of κ for all cases. This again shows the importance of quantum statistics for quantitative analysis of κ in a singlemolecular junction with graphene electrodes. The inclusion of zero-point energy introduces larger uncertainty in the resulting thermal conductance. It will require longer MD simulation to reduce the uncertainty. But the average thermal conductance does not change much, although we do observe a slight decrease compared to the result without zero-point energy.

IV. CONCLUSION

We have implemented a semiclassical Langevin molecular dynamics approach to study the thermal transport properties of single-molecular junctions. We have performed a comparison of this method to commonly used classical molecular dynamics and the nonequilibrium Green's function method. The results show that our semiclassical Langevin approach can be used both at low temperature regime where quantum statistics is essential and at high temperature regime where anharmonic interaction plays a role. Applying this method to two types of molecular junctions, we find that thermal conductance of a molecular junction with graphene electrodes is one order of magnitude larger than that with Au electrodes. The high thermal conductance of the graphene junction is helpful for the transport of excess heat from the central junction to the surrounding phonon environment in a working singlemolecular optoelectronic device. For graphene electrodes, quantum statistics is important even at room temperature. The semiclassical Langevin approach provides an efficient and practical method for the theoretical study of single-molecular thermal transport in the full temperature range.

ACKNOWLEDGMENTS

This work was supported by the National Natural Science Foundation of China (Grant No. 21873033), the National Key Research and Development Program of China (Grants No. 2017YFA0403501 and No. 2018YFE0127800), Fundamental Research Funds for the Central Universities (Grant No. 2872019kfyRCPY045), and the Program for HUST Academic Frontier Youth Team. We thank the National Supercomputing Center in Shanghai for providing computational resources.

- F. Evers, R. Korytár, S. Tewari, and J. M. van Ruitenbeek, Advances and challenges in single-molecule electron transport, Rev. Mod. Phys. 92, 035001 (2020).
- [2] D. Xiang, X. Wang, C. Jia, T. Lee, and X. Guo, Molecular-scale electronics: From concept to function, Chem. Rev. 116, 4318 (2016).
- [3] N. Xin, J. Guan, C. Zhou, X. Chen, C. Gu, Y. Li, M. A. Ratner, A. Nitzan, J. F. Stoddart, and X. Guo, Concepts in the design and engineering of single-molecule electronic devices, Nat. Rev. Phys. 1, 211 (2019).
- [4] S. V. Aradhya and L. Venkataraman, Single-molecule junctions beyond electronic transport, Nat. Nanotechnol. 8, 399 (2013).

- [5] M. Galperin and A. Nitzan, Molecular optoelectronics: The interaction of molecular conduction junctions with light, Phys. Chem. Chem. Phys. 14, 9421 (2012).
- [6] Y. Dubi and M. Di Ventra, *Colloquium*: Heat flow and thermoelectricity in atomic and molecular junctions, Rev. Mod. Phys. 83, 131 (2011).
- [7] L. Cui, S. Hur, Z. A. Akbar, J. C. Klöckner, W. Jeong, F. Pauly, S. Y. Jang, P. Reddy, and E. Meyhofer, Thermal conductance of single-molecule junctions, Nature (London) 572, 628 (2019).
- [8] L. Cui, R. Miao, C. Jiang, E. Meyhofer, and P. Reddy, Perspective: Thermal and thermoelectric transport in molecular junctions, J. Chem. Phys. 146, 092201 (2017).
- [9] L. Cui, W. Jeong, S. Hur, M. Matt, J. C. Klöckner, F. Pauly, P. Nielaba, J. C. Cuevas, E. Meyhofer, and P. Reddy, Quantized thermal transport in single-atom junctions, Science 355, 1192 (2017).
- [10] N. Mosso, U. Drechsler, F. Menges, P. Nirmalraj, S. Karg, H. Riel, and B. Gotsmann, Heat transport through atomic contacts, Nat. Nanotechnol. **12**, 430 (2017).
- [11] N. Mosso, H. Sadeghi, A. Gemma, S. Sangtarash, U. Drechsler, C. Lambert, and B. Gotsmann, Thermal transport through single-molecule junctions, Nano Lett. 19, 7614 (2019).
- [12] N. Mosso, A. Prasmusinto, A. Gemma, U. Drechsler, L. Novotny, and B. Gotsmann, Quantized thermal conductance in metallic heterojunctions, Appl. Phys. Lett. **114**, 123102 (2019).
- [13] D. Segal and B. K. Agarwalla, Vibrational heat transport in molecular junctions, Annu. Rev. Phys. Chem. 67, 185 (2016).
- [14] D. Segal, A. Nitzan, and P. Hänggi, Thermal conductance through molecular wires, J. Chem. Phys. 119, 6840 (2003).
- [15] Q. Li, I. Duchemin, S. Xiong, G. C. Solomon, and D. Donadio, Mechanical tuning of thermal transport in a molecular junction, J. Phys. Chem. C 119, 24636 (2015).
- [16] J. C. Klöckner, M. Bürkle, J. C. Cuevas, and F. Pauly, Length dependence of the thermal conductance of alkane-based singlemolecule junctions: An *ab initio* study, Phys. Rev. B 94, 205425 (2016).
- [17] J. S. Wang, Quantum Thermal Transport from Classical Molecular Dynamics, Phys. Rev. Lett. 99, 160601 (2007).
- [18] J.-T. Lü and J.-S. Wang, Quantum phonon transport of molecular junctions amide-linked with carbon nanotubes: A first-principles study, Phys. Rev. B 78, 235436 (2008).
- [19] J. C. Klöckner and F. Pauly, Variability of the thermal conductance of gold-alkane-gold single-molecule junctions studied using *ab-initio* and molecular dynamics approaches, arXiv:1910.02443.
- [20] D. Martinez Gutierrez, A. Di Pierro, A. Pecchia, L. M. Sandonas, R. Gutierrez, M. Bernal, B. Mortazavi, G. Cuniberti, G. Saracco, and A. Fina, Thermal bridging of graphene nanosheets via covalent molecular junctions: A non-equilibrium Green's functions-density functional tight-binding study, Nano Res. 12, 791 (2019).
- [21] J. S. Wang, J. Wang, and J. T. Lü, Quantum thermal transport in nanostructures, Eur. Phys. J. B 62, 381 (2008).
- [22] H. Dammak, Y. Chalopin, M. Laroche, M. Hayoun, and J. J. Greffet, Quantum Thermal Bath for Molecular Dynamics Simulation, Phys. Rev. Lett. **103**, 190601 (2009).
- [23] M. Ceriotti, G. Bussi, and M. Parrinello, Nuclear Quantum Effects in Solids Using a Colored-Noise Thermostat, Phys. Rev. Lett. 103, 030603 (2009).

- [24] J. L. Barrat and D. Rodney, Portable implementation of a quantum thermal bath for molecular dynamics simulations, J. Stat. Phys. 144, 679 (2011).
- [25] J.-T. Lü, M. Brandbyge, P. Hedegård, T. N. Todorov, and D. Dundas, Current-induced atomic dynamics, instabilities, and Raman signals: Quasiclassical Langevin equation approach, Phys. Rev. B 85, 245444 (2012).
- [26] L. Stella, C. D. Lorenz, and L. Kantorovich, Generalized Langevin equation: An efficient approach to nonequilibrium molecular dynamics of open systems, Phys. Rev. B 89, 134303 (2014).
- [27] H. Ness, L. Stella, C. D. Lorenz, and L. Kantorovich, Applications of the generalized Langevin equation: Towards a realistic description of the baths, Phys. Rev. B 91, 014301 (2015).
- [28] H. Ness, A. Genina, L. Stella, C. D. Lorenz, and L. Kantorovich, Nonequilibrium processes from generalized Langevin equations: Realistic nanoscale systems connected to two thermal baths, Phys. Rev. B 93, 174303 (2016).
- [29] Y. Shen and E. J. Reed, Quantum nuclear effects in stishovite crystallization in shock-compressed fused silica, J. Phys. Chem. C 120, 17759 (2016).
- [30] L. Kantorovich, H. Ness, L. Stella, and C. D. Lorenz, *c*-number quantum generalized Langevin equation for an open system, Phys. Rev. B 94, 184305 (2016).
- [31] P. Carpio-Martínez and G. Hanna, Quantum bath effects on nonequilibrium heat transport in model molecular junctions, J. Chem. Phys. 154, 094108 (2021).
- [32] L. Kantorovich, Generalized Langevin equation for solids. I. Rigorous derivation and main properties, Phys. Rev. B 78, 094304 (2008).
- [33] L. Kantorovich and N. Rompotis, Generalized Langevin equation for solids. II. Stochastic boundary conditions for nonequilibrium molecular dynamics simulations, Phys. Rev. B 78, 094305 (2008).
- [34] J. T. Lü, B. Z. Hu, P. Hedegård, and M. Brandbyge, Semiclassical generalized Langevin equation for equilibrium and nonequilibrium molecular dynamics simulation, Prog. Surf. Sci. 94, 21 (2019).
- [35] R. Moghaddasi Fereidani and D. Segal, Phononic heat transport in molecular junctions: Quantum effects and vibrational mismatch, J. Chem. Phys. 150, 024105 (2019).
- [36] J.-T. Lü, S. Leitherer, N. R. Papior, and M. Brandbyge, *Ab initio* current-induced molecular dynamics, Phys. Rev. B 101, 201406(R) (2020).
- [37] J. R. Neighbours and G. A. Alers, Elastic constants of silver and gold, Phys. Rev. 111, 707 (1958).
- [38] A. Balerna and S. Mobilio, Dynamic properties and Debye temperatures of bulk Au and Au clusters studied using extended x-ray-absorption fine-structure spectroscopy, Phys. Rev. B 34, 2293 (1986).
- [39] T. Tohei, A. Kuwabara, F. Oba, and I. Tanaka, Debye temperature and stiffness of carbon and boron nitride polymorphs from first principles calculations, Phys. Rev. B 73, 064304 (2006).
- [40] V. K. Tewary and B. Yang, Singular behavior of the Debye-Waller factor of graphene, Phys. Rev. B 79, 125416 (2009).
- [41] A. Stukowski, Visualization and analysis of atomistic simulation data with OVITO—the Open Visualization Tool, Model. Simul. Mater. Sci. Eng. 18, 015012 (2010).
- [42] S. Plimpton, Fast parallel algorithms for short-range molecular dynamics, J. Comput. Phys. 117, 1 (1995).

- [43] D. W. Brenner, O. A. Shenderova, J. A. Harrison, S. J. Stuart, B. Ni, and S. B. Sinnott, A second-generation reactive empirical bond order (REBO) potential energy expression for hydrocarbons, J. Phys.: Condens. Matter 14, 783 (2002).
- [44] T. P. Senftle, S. Hong, M. M. Islam, S. B. Kylasa, Y. Zheng, Y. K. Shin, C. Junkermeier, R. Engel-Herbert, M. J. Janik, H. M. Aktulga, T. Verstraelen, A. Grama, and A. C. T. van Duin, The ReaxFF reactive force-field: Development, applications and future directions, npj Comput. Mater. 2, 15011 (2016).
- [45] T. T. Jalrvi, A. C. T. van Duin, K. Nordlund, and W. A. Goddard, Development of interatomic ReaxFF potentials for Au-S-C-H systems, J. Phys. Chem. A 115, 10315 (2011).
- [46] H. M. Aktulga, J. C. Fogarty, S. A. Pandit, and A. Y. Grama, Parallel reactive molecular dynamics: Numerical methods and algorithmic techniques, Parallel Comput. 38, 245 (2012).
- [47] G. T. Bae and C. M. Aikens, Improved ReaxFF force field parameters for Au-S-C-H systems, J. Phys. Chem. A 117, 10438 (2013).
- [48] M. Noshin, A. I. Khan, I. A. Navid, H. M. Uddin, and S. Subrina, Impact of vacancies on the thermal conductivity of graphene nanoribbons: A molecular dynamics simulation study, AIP Adv. 7, 015112 (2017).
- [49] A. Di Pierro, G. Saracco, and A. Fina, Molecular junctions for thermal transport between graphene nanoribbons: Covalent bonding vs. interdigitated chains, Comput. Mater. Sci. 142, 255 (2018).
- [50] C. Diao, Z. Yang, Y. Dong, and Y. Duan, Ballistic-diffusive phonon transport and thermal rectification across singlemolecule junctions, Int. J. Heat Mass Transfer 157, 119851 (2020).

- [51] We have shared the structure of the molecular junctions and one typical MD trajectory at https://github.com/sclmd/structures-trajectories. Other data related to this work is available upon request.
- [52] Q. Li, M. Strange, I. Duchemin, D. Donadio, and G. C. Solomon, A strategy to suppress phonon transport in molecular junctions using π-stacked systems, J. Phys. Chem. C 121, 7175 (2017).
- [53] J. C. Klöckner, J. C. Cuevas, and F. Pauly, Tuning the thermal conductance of molecular junctions with interference effects, Phys. Rev. B 96, 245419 (2017).
- [54] H. Sevinçli, S. Roche, G. Cuniberti, M. Brandbyge, R. Gutierrez, and L. Medrano Sandonas, Green function, quasiclassical Langevin and Kubo–Greenwood methods in quantum thermal transport, J. Phys.: Condens. Matter **31**, 273003 (2019).
- [55] D. Dundas, E. J. McEniry, and T. N. Todorov, Current-driven atomic waterwheels, Nat. Nanotechnol. 4, 99 (2009).
- [56] J.-T. Lü, M. Brandbyge, and P. Hedegård, Blowing the fuse: Berry's phase and runaway vibrations in molecular conductors, Nano Lett. 10, 1657 (2010).
- [57] J.-T. Lü, R. B. Christensen, J.-S. Wang, P. Hedegård, and M. Brandbyge, Current-Induced Forces and Hot Spots in Biased Nanojunctions, Phys. Rev. Lett. 114, 096801 (2015).
- [58] C. Jia, A. Migliore, N. Xin, S. Huang, J. Wang, Q. Yang, S. Wang, H. Chen, D. Wang, B. Feng, Z. Liu, G. Zhang, D.-H. Qu, H. Tian, M. A. Ratner, H. Q. Xu, A. Nitzan, and X. Guo, Covalently bonded single-molecule junctions with stable and reversible photoswitched conductivity, Science 352, 1443 (2016).